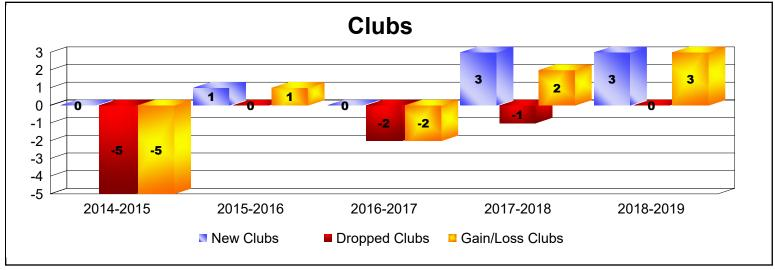
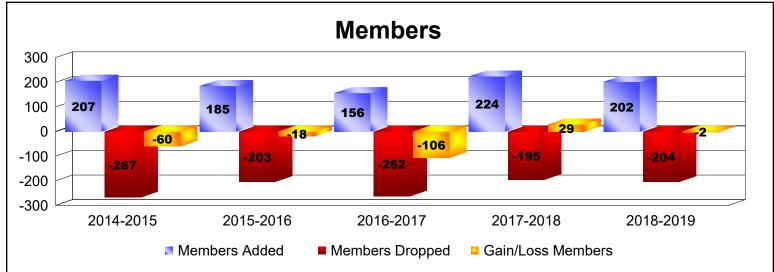
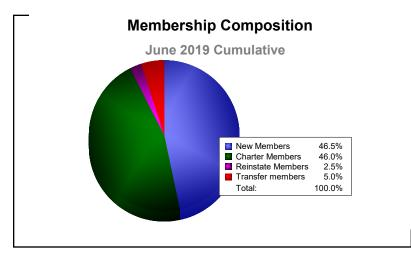
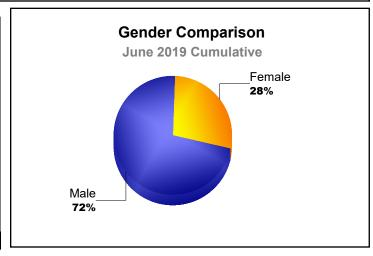
District 108IA2 As of June 2019 Cumulative

Year	New Clubs	Dropped Clubs	Gain/ Loss Clubs	New Members	Charter Members	Reinstate Members	Transfer Members	Total Member Added	Total Members Dropped	Gain/ Loss Members
2014-2015	0	-5	-5	109	0	2	96	207	-267	-60
2015-2016	1	0	1	111	30	4	40	185	-203	-18
2016-2017	0	-2	-2	112	0	10	34	156	-262	-106
2017-2018	3	-1	2	116	79	4	25	224	-195	29
2018-2019	3	0	3	94	93	5	10	202	-204	-2
Average	1	-2	0	108	40	5	41	195	-226	-31









MBR0065 Page 1 of 1 10/23/2019 1:29:17PM